

NOTE: The drawn description of this pattern is only intended for the general depiction of the pattern. Contestants should utilize the arena space to best exhibit their horses.

- 1. Walk out of line
- 2. Jog

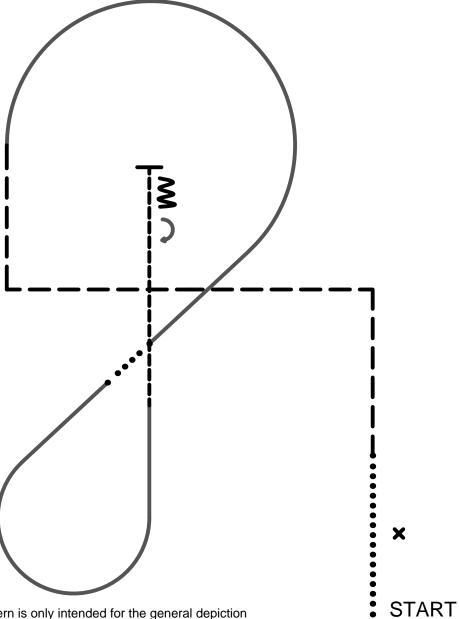
START

- 3. Jog square corner right4. Lope right lead around circle to right
- 5. Break to extended jog, square to left
- 6. Lope left lead at center
- 7. Continue left lead around square corner left
- 8. Halt
- 9. Back
- 10. Return to lineup

Walk •••••	
Jog	
Extended Jog — — — —	
Lope	
Extended Lope	
Halt ———	
Cone x	
Back Up W	



Level I B

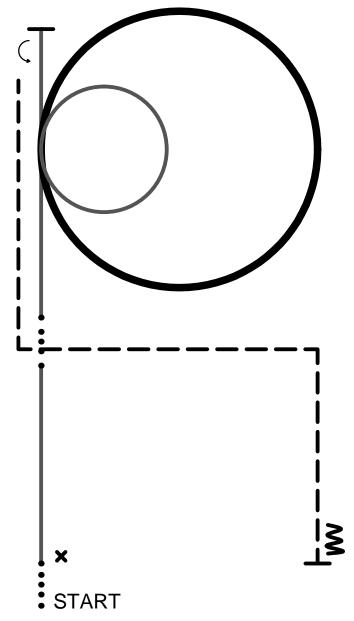


- 1. Walk out of line
- 2. Walk past cone, begin extended jog
- 3. Extended jog square corner left
- 4. Extended jog square turn right
- 5. Lope right lead arc around top of pen
- 6. Continue right lead across diagonal
- 7. Simple lead change at the center
- 8. Break to jog along center line
- 9. Halt at center and back
- 10. 180 degree turn right
- 11. Return to lineup at a jog

Walk •••••••	
Jog	
Extended Jog — — — —	
Lope	
Extended Lope	
Halt ———	
Cone x	
Back Up W	



Level I C

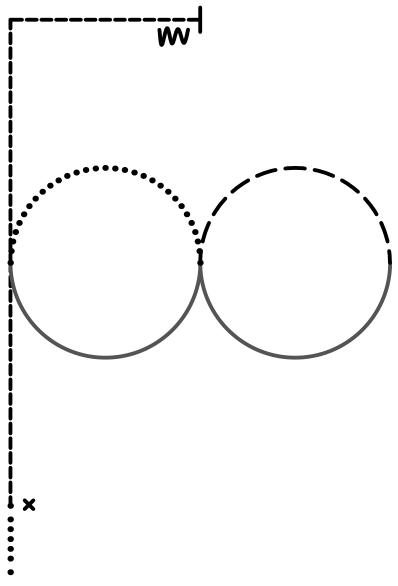


- 1. Walk out of line
- 2. Lope left lead
- 3. Simple lead change through walk
- 4. Extend the lope in a large circle to right
- 5. Resume normal lope, small circle to right
- 6. Continue on straight line and halt
- 7. Turn 180 degrees left
- 8. Pick up extended jog
- 9. Square corner to left, then to the right
- 10. Halt, back 4 steps
- 11. Return to lineup

Walk •••••	
Jog	
Extended Jog — — — —	
Lope	
Extended Lope	
Halt ———	
Cone x	
Back Up W	



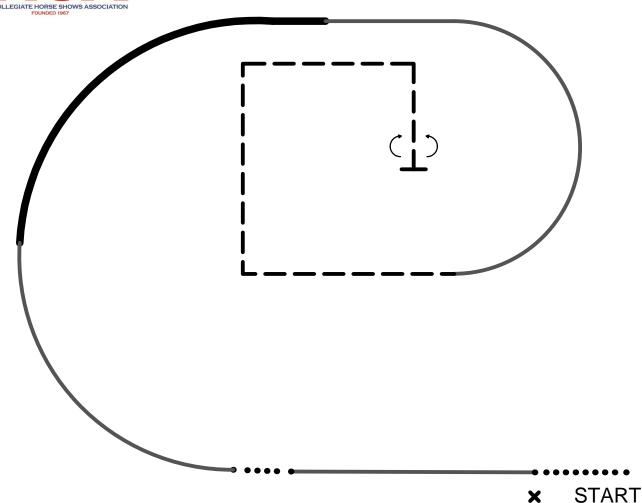
Level I D



- 1. Walk out of line
- 2. Jog at cone, continue halfway down line
- 3. Break to walk, walk a half circle right
- 4. Lope left lead arc to the left
- 5. Extended jog for the rest of the circle left
- 6. Lope right lead half circle right
- 7. Jog straight line down pen
- 8. Continue jog through square corner right 9. Halt at center line
- 10. Back 4 steps
- 11. Return to lineup at a jog

Walk •••••	
Jog	
Extended Jog — — — —	
Lope —	
Extended Lope	
Halt ———	
Cone x	
Back Up W	



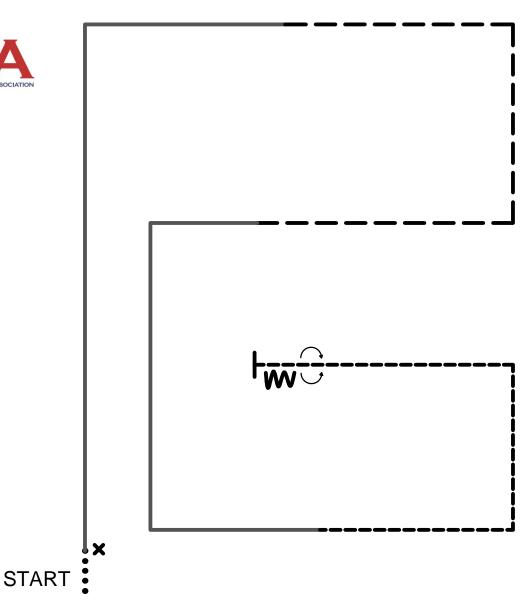


- 1. Walk out of line
- 2. Lope left lead at cone
- 3. Before arc perform a simple lead change
- 4. Lope right lead around arc right
- 5. Extend the lope midway around arc
- 6. Resume normal lope around arc right
- 7. Extended jog 3 square turns to right 8. Halt, turn 180 degrees either direction

Walk ••••••
Jog
Extended Jog — — — —
Lope
Extended Lope
Halt ———
Cone ×
Back Up W

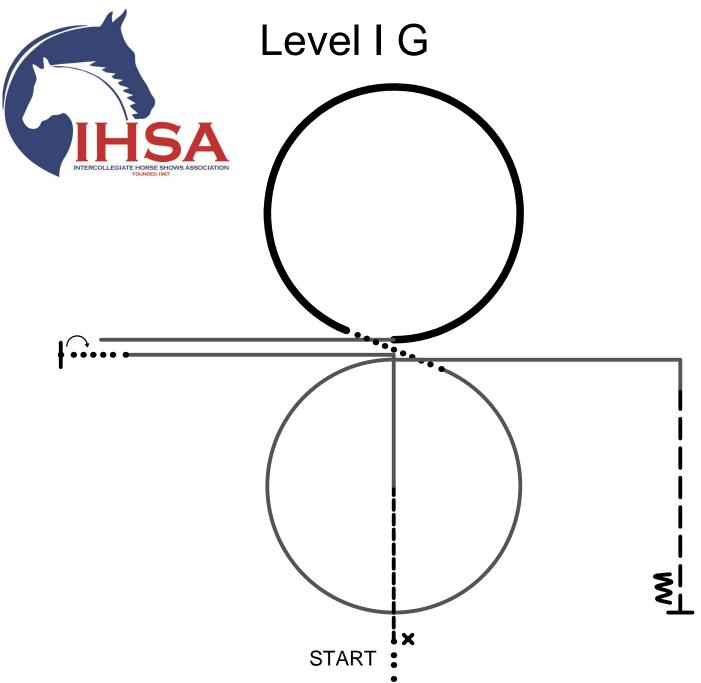


Level I F



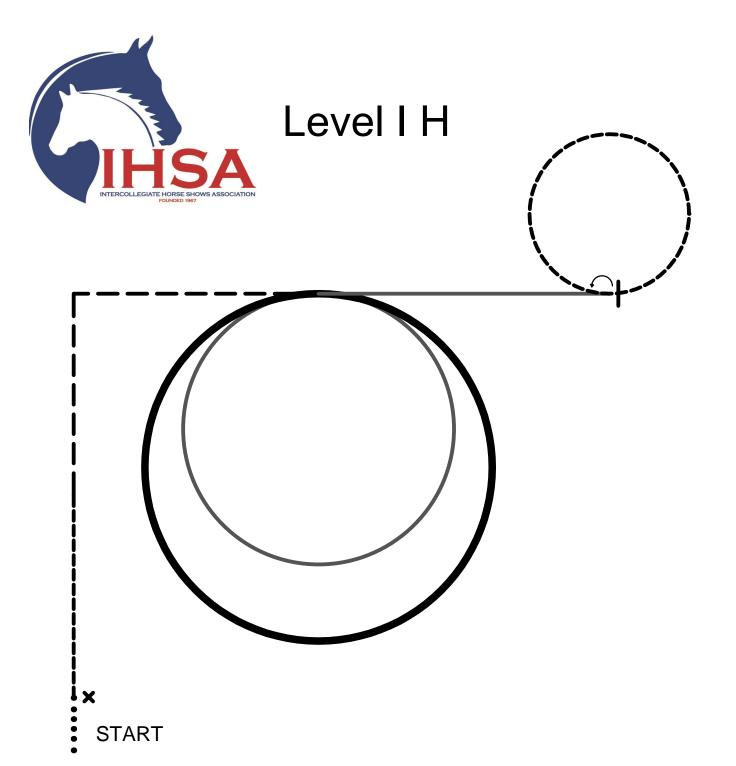
- 1. Walk out of line
- 2. Lope right lead at cone
- 3. Lope square turn right, extended jog
- 4. Extended jog 2 square turns right
- 5. Lope left lead, lope 2 square turns left
- 6. Break to jog, jog 2 square turns left
- 7. Halt, back
- 8. 180 degree turn either direction
- 9. Return to lineup

Walk •••••	
Jog	
Extended Jog — — — —	
Lope ———	
Extended Lope	
Halt ———	
Cone x	
Back Up W	



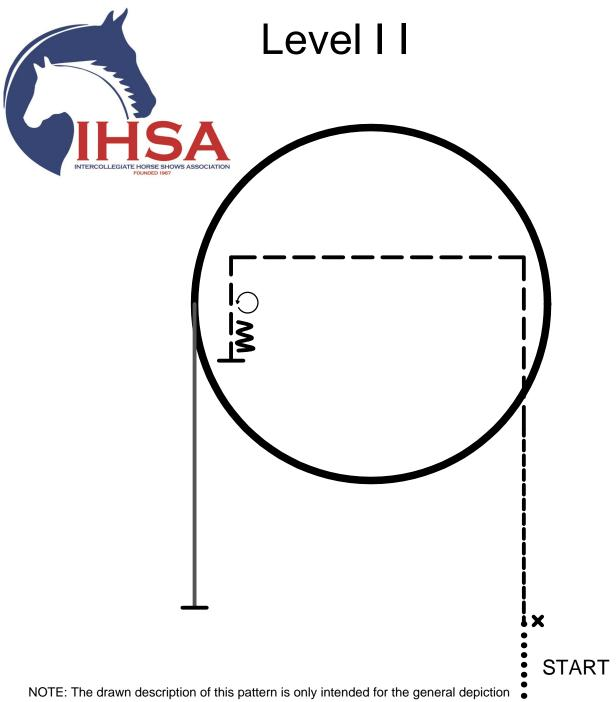
- 1. Walk out of line, jog at cone
- 2. Lope left lead, continue in square turn left
- 3. Break to walk, walk 2 horse lengths
- 4. Halt, 180 degree turn right
- 5. Lope left lead
- 6. Extend the lope and circle left
- 7. Collect and perform a simple lead change
- 8. Continue right lead in circle right
- 9. Continue straight and square turn right
- 10. Break to extended jog, halt
- 11. Back 1 horse length, return to lineup

Walk ••••••
Jog
Extended Jog — — — —
Lope —
Extended Lope
Halt ———
Cone x
Back Up W



- 1. Walk out of line
- 2. Jog at cone
- 3. Extend the jog, square turn right4. Lope right lead circle right
- 5. Extend the lope in a larger circle right
- 6. Resume normal lope and continue straight
- 7. Break to jog and jog a small circle left
- 8. Halt, 180 degree turn left
 9. Return to lineup

Walk •••••
Jog
Extended Jog — — — —
Lope ———
Extended Lope
Halt ———
Cone x
Back Up W



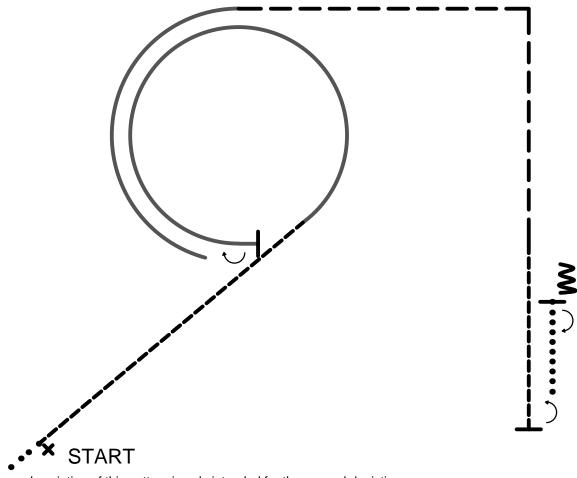
of the pattern. Contestants should utilize the arena space to best exhibit their horses.

- 1. Walk out of line
- 2. Jog at cone
- 3. Extend the jog, continue 2 square turns left 4. Halt, back one horse length
- 5. 360 degree turn left
- 6. Extended lope a large circle left
- 7. Resume normal lope at close
- 8. Continue left lead lope straight
- 9. Halt
- 10. Return to lineup
- 11.

Walk •••••
Jog
Extended Jog — — — —
Lope —
Extended Lope
Halt ———
Cone ×
Back Up W



Level I J

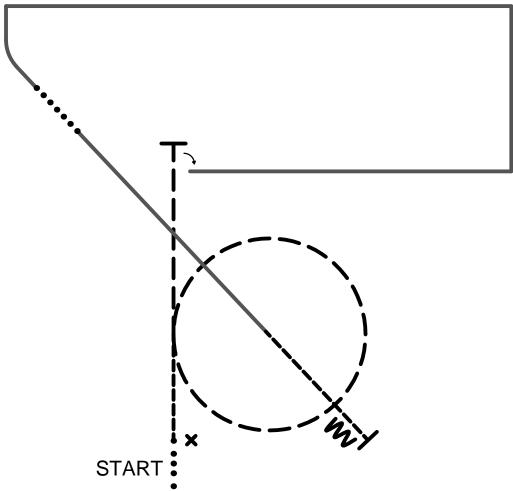


- 1. Walk out of line
- 2. Jog at cone
- 3. Lope left lead in circle left
- 4. Halt, 180 degree turn right
- 5. Lope right lead in half circle right
- 6. Extended jog, square turn right
- 7. Slow to normal jog, halt
- 8. 180 degree turn left, walk
- 9. Halt, 180 degree turn right
- 10. Back one horse length
- 11. Return to lineup

walk ••••••
Jog
Extended Jog — — — —
Lope ———
Extended Lope
Halt ———
Cone 🗶
Back Up W
Extended Lope ————————————————————————————————————

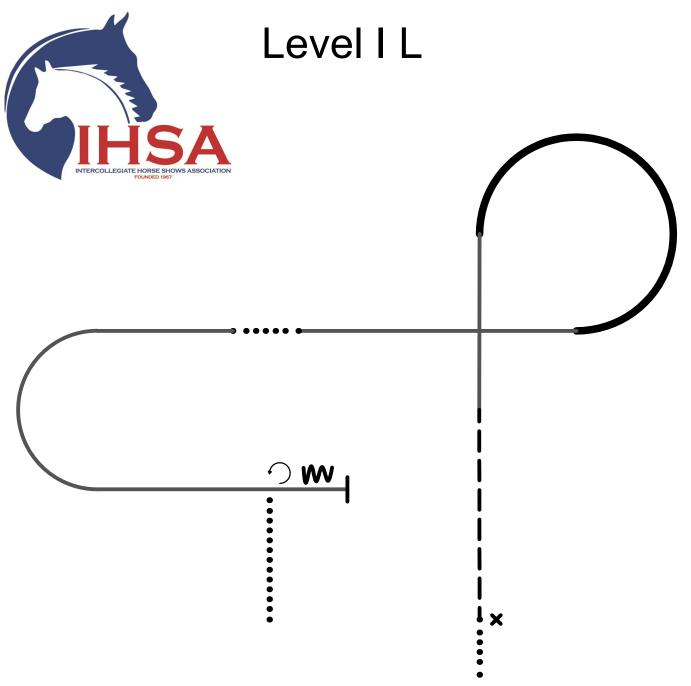
IHSA INTERCOLLEGIATE HORSE SHOWS ASSOCIATION FOUNDED 1967

Level I K



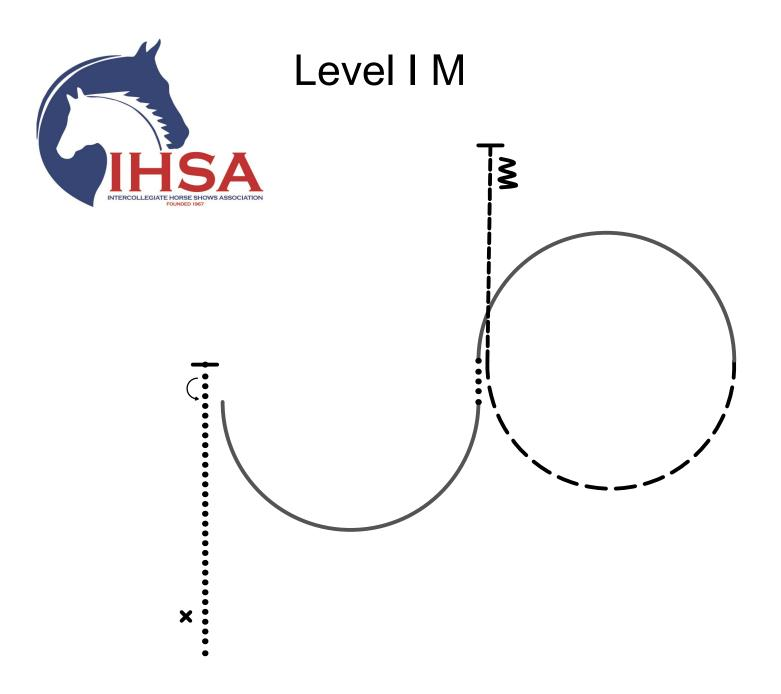
- 1. Walk out of line
- 2. Jog at cone
- 3. Extend the jog and circle right
- 4. Continue extended jog straight
- 5. Halt, 90 degree turn right
- 6. Lope left lead
- 7. Continue left lead in 3 square turns left
- 8. Perform a simple lead change
- 9. Break to jog at center of circle
- 10. Halt when even with cone, back 4 steps
- 11. Return to lineup

Walk ••••••
Jog
Extended Jog — — — —
Lope ———
Extended Lope
Halt ———
Cone x
Back Up W



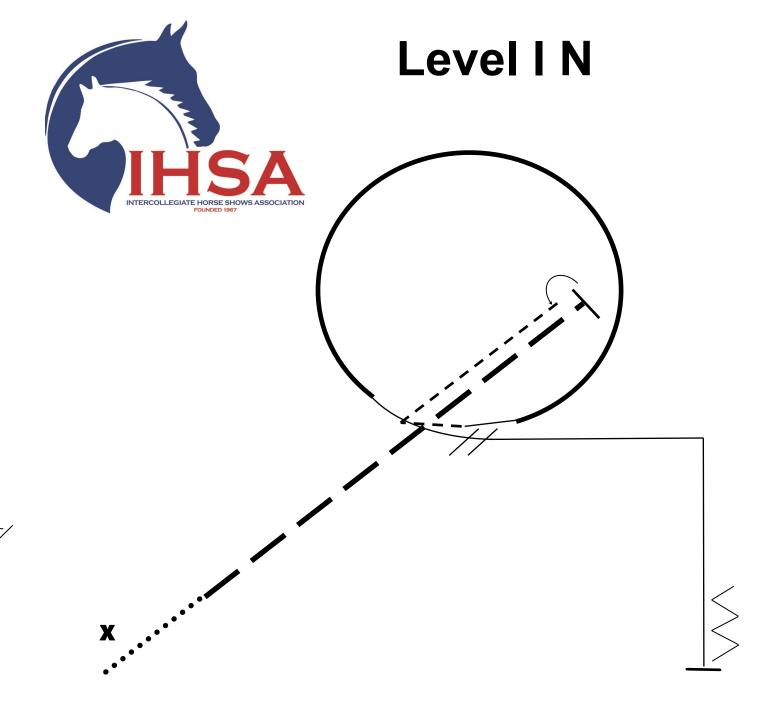
- 1. Walk out of line
- 2. Extended Jog at cone
- 3. Lope right lead halfway down the line
- 4. Extend the lope and arc right
- 5. Resume normal lope when straight
- 6. Perform a simple lead change
- 7. Continue left lead in arc to the left
- 8. Halt on center line
- 9. Back 4 steps
- 10. Perform a 270 degree turn left
- 11. Return to lineup at a walk

Walk ••••••
Jog
Extended Jog — — — —
Lope
Extended Lope
Halt ———
Cone x
Back Up W



- 1. Walk out of line
- 2. Walk past cone, continue straight
- 3. Halt, turn 180 degrees left
- 4. Lope left lead half circle left
- 5. Perform a simple lead change
- 6. Continue right lead in a half circle right
- 7. Break to extended jog and complete circle
- 8. Slow to normal jog and continue straight
- 9. Halt
- 10. Back one horse length
- 11. Return to lineup

Walk •••••
Jog
Extended Jog — — — —
Lope
Extended Lope
Halt ———
Cone ×
Back Up W



- 1. Walk to and past marker
- 2. Extend jog
- 3. Stop, 180 left turn
- 4. Jog and turn sharp left
- 5. Left lead lope moving into an extended lope then collect
- 6. Simple change and lope right turn
- 7. Stop and back Return to lineup

Walk	•••••	• • • • • • •
loa		

Extended Jog

Lope

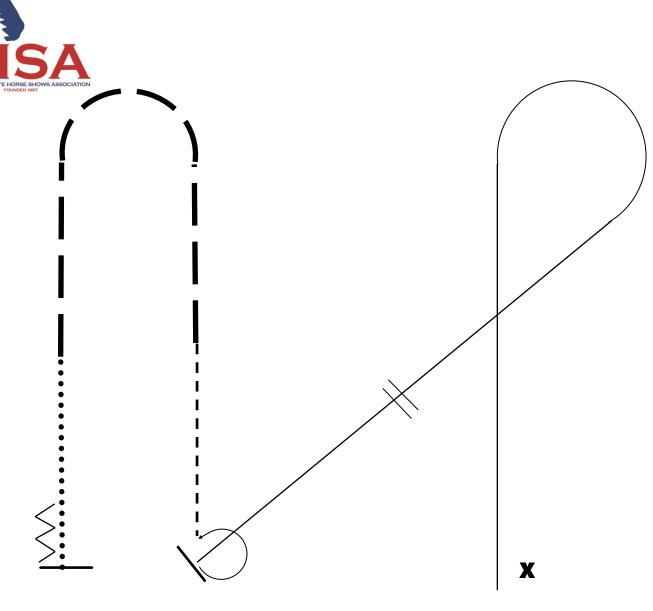
Extended Lope

Halt —

Cone X

Back Up √√

Level I O



- 1. Walk to marker
- 2. Lope right lead and loop to the right
- 3. Halfway across diagonal perform a simple lead change
- 4. Stop. 270 turn to the left
- 5. Jog halfway up line
- 6. Extend jog for left loop
- 7. Halfway down transition to the walk
- 8. Stop and back one horse length
- 9. Return to lineup

Walk	•••••	•

Jog -----

Extended Jog ____ _

Lope

Extended Lope

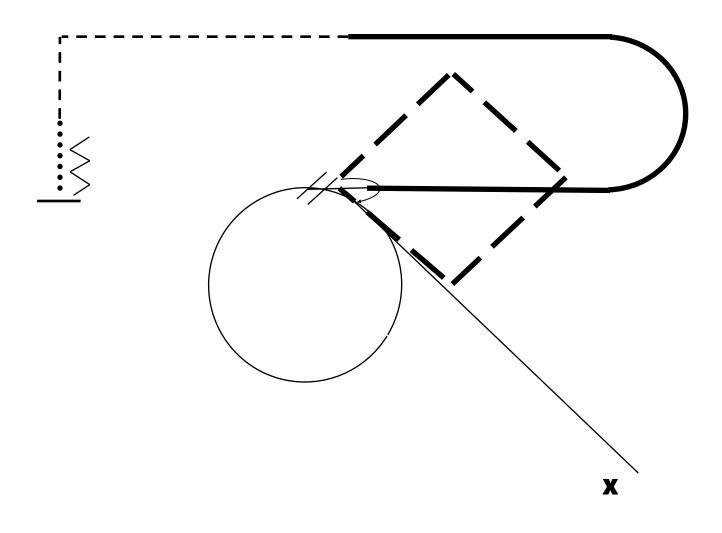
Halt —

Cone X

Back Up \square

INTERCOLLEGIATE HORSE SHOWS ASSOCIATION FOUNDED 1957

Level I Q



1.	From marker, lope left lead to center of
	pattern

- 2. Extend jog a square right
- 3. Stop, perform a right rollback
- 4. Lope a right circle
- 5. Almost close circle and make simple lead change
- 6. Extend lope in a loop to the left
- 7. Break to jog in center of ring and make square turn left
- 8. Walk and walk two horse lengths
- 9. Stop and back

Return to lineup at walk or jog

vvain
Jog
Extended Jog
Lope ———
Extended Lope ————
Halt —
Cone X

Back Up √√